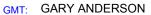


MONTHLY MEMBERSHIP PROGRESS REPORT

District 25 A

Results as of: 3/31/2014

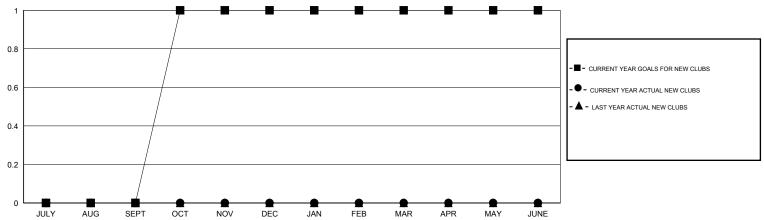


LOCATION INDIANA

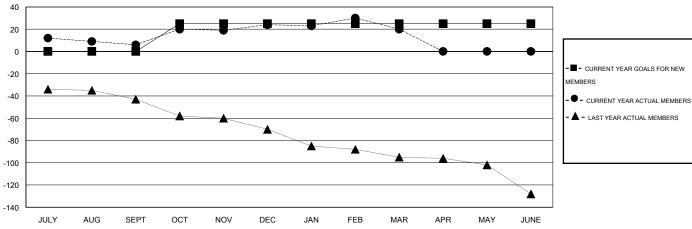
 $\mathsf{GMT}\;\mathsf{CA}\;1$

		Clubs			Members				
	RESU	LTS FOR 2013-2014			RESULTS FOR 2013-2014				
QUARTER	NEW CLUB GOAL	ACTUAL NEW CLUBS	ACTUAL DROPPED CLUBS	ACTUAL NET GAIN/ LOSS	QUARTER	NEW MEMBER GOAL	ACTUAL TOTAL MEMBERS ADDED	ACTUAL DROPPED MEMBERS	ACTUAL NET GAIN/ LOSS
JULY/AUG/SEPT	0	0	0	0	JULY/AUG/SEPT	0	41	35	6
OCT/NOV/DEC	1	0	0	0	OCT/NOV/DEC	25	41	23	18
JAN/FEB/MAR	0	0	0	0	JAN/FEB/MAR	0	33	37	-4
APR/MAY/JUNE	0	0	0	0	APR/MAY/JUNE	0	0	0	0

GOALS AND ACTUAL NEW CLUBS CUMULATIVE



GOALS AND ACTUAL MEMBERS CUMULATIVE



DROPPED CLUBS: 0		29 CLUBS OF 53 ADDED 1 OR MORE NEW MEMBERS	GENDER DISTRIBUTION		
		NEW MEMBERS	MALE	1,054 (72.04%)	
			FEMALE	409 (27.96%)	
DROPPED MEMBERS					
DECEASED	20				
CLUB CANCELLED 0 OTHER 75		CLICK HERE FOR HEALTH	FAMILY UNIT MEMBERS		375
		ASSESSMENT DATA	HEAD OF HOUSEHOLD		
OTHER			NON-HEAD OF HOUSEHOLD	n	196
TOTAL	95		NON-HEAD OF HOUSEHOLD		130